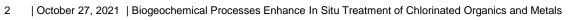
# Biogeochemical Processes Enhance In Situ Treatment of Chlorinated Organics and Metals

October 27, 2021 | Daniel Leigh



### Webinar Agenda

- Sulfate and Iron in Groundwater
- Biological, Abiotic and Biogeochemical Degradation/Treatment Pathways of CVOCs and Metals
- Sulfidation of ZVI
- Innovative Sampling and Analytical Methods for Biogeochemical Processes
- Geoform<sup>®</sup> Biogeochemical Reagents
- Case Studies
  - High Sulfate / Low Iron Aquifer Joint Base Pearl Harbor/Hickam
  - Geoform ER / EHC Barrier for Chlorinated Ethenes
  - Geoform ER Mixed Chlorinated -ethenes, -ethanes, -methanes
  - Geoform ER Arsenic Treatment
- Summary and Questions





### **Biogeochemical Transformation**

EPA Definition: Processes where contaminants are degraded by abiotic reactions with naturally occurring and biogenically-formed minerals in the subsurface.

Reactive minerals include iron sulfides (e.g. pyrite, mackinawite, greigite) and oxides (e.g. magnetite)


#### **Focus on Iron-Sulfide Minerals**



Pyrite (FeS<sub>2</sub>)



Mackinawite (Fe<sub>(1+x)</sub>S





### **Sources of Sulfate/Sulfide in Groundwater**

Sulfate is naturally occurring in most aquifers

Many aquifers exhibit high sulfate concentration (up to several thousand PPM)

Primary sources of sulfate in groundwater include:

Seawater adjacent to coastal aquifers, Seawater sulfate concentration 2,700 mg/L Dissolution of sulfate containing minerals

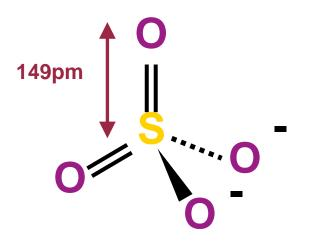
e.g., Gypsum (CaSO<sub>4</sub> – 2H<sub>2</sub>O), Anhydrite (CaSO<sub>4</sub>), Barite (BaSO<sub>4</sub>)

Dissolution and oxidation of sulfide containing minerals

e.g., Pyrite (FeS<sub>2</sub>), Sphalerite (ZnS), Galena (PbS)

Evaporation and transpiration of surface water and shallow ground water

Concentrates sulfate which migrates into aquifer



### **Concerns with Degradation of Chlorinated Organics (CVOC)** in High Sulfate Groundwater

- Sulfate competing electron acceptor to biological reductive dechlorination (ERD)
  - Each mole of sulfate requires 9 H<sup>+</sup> equivalents to reduce to sulfide, about the same as PCE

Sulfate Reduction  $SO_4^{2-} + 9H^+ + 8e^- \longrightarrow HS^- + 4H_2O$  (Eh<sup>0</sup> = <sup>-</sup>220)


- Sulfate concentration often several orders of magnitude higher than CVOC concentration
- Usually, most of electron donor (substrate) demand is for sulfate reduction

#### Hydrogen sulfide (HS<sup>-</sup>) – toxic to microorganisms

Inhibits complete biological dechlorination (VC stall and accumulation)

#### Sulfate has secondary standard (250 mg/L)

Based on aesthetics, not toxicity





Not typically enforced

### **Benefits to Reductive Dechlorination from High Sulfate Aquifers**

Most aquifers contain some solid iron in/on the aquifer matrix.

Under moderately reducing conditions solid ferric is reduced to soluble ferrous.

Ferrous iron readily combines with sulfide to precipitate iron-sulfide minerals.

Precipitation of S<sup>2-</sup> with Fe<sup>2+</sup> removes potential sulfide toxicity issues

Electrons are stored in aquifer as reactive iron-sulfide.

Iron-sulfide minerals abiotically degrade chlorinated organics.

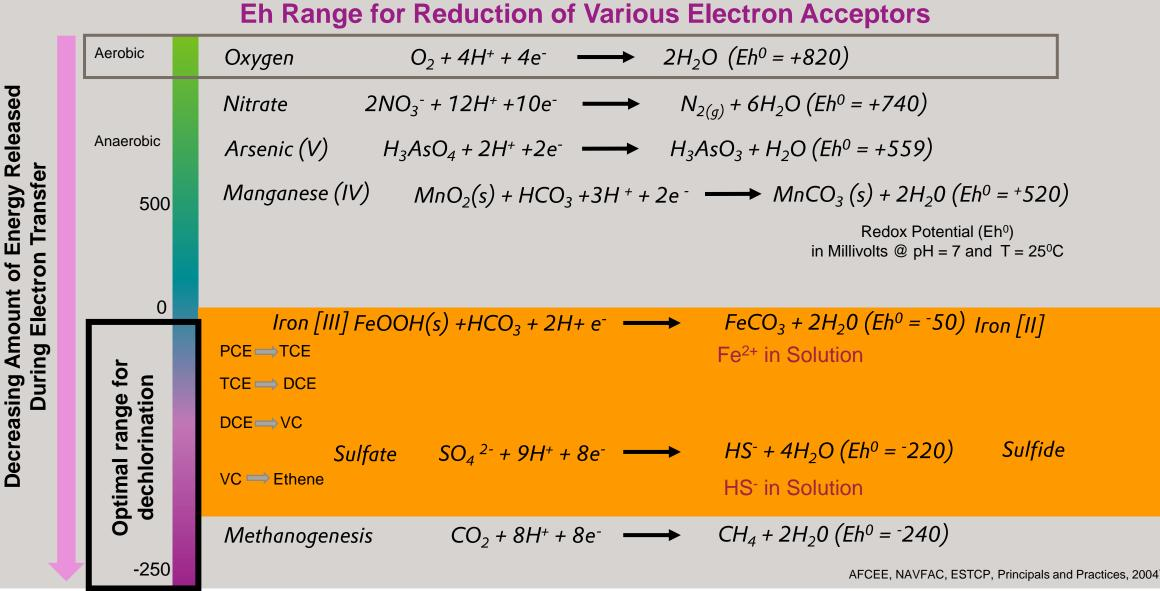
Sulfate is a preferential electron acceptor to  $CO_2$ ; inhibits methane generation.

Sulfidation enhances ZVI reactivity and longevity.

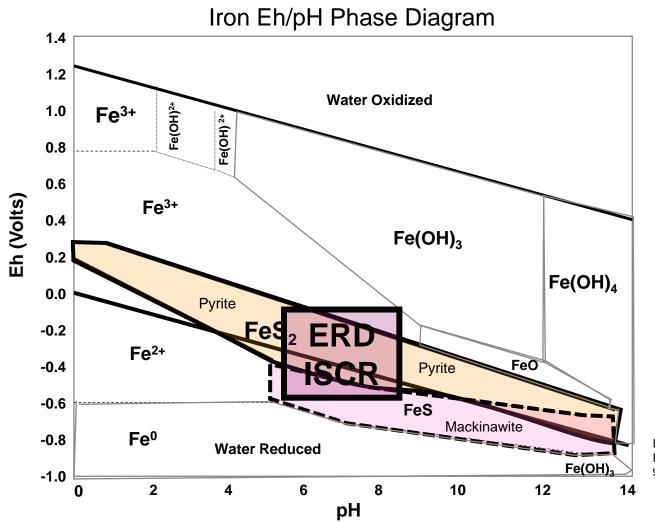
Iron-sulfide minerals can sequester toxic metals (e.g., As).








### Iron-sulfide minerals form, and are stable under ERD/ISCR conditions



FeS minerals conveniently form, and are stable in the same Eh, pH range as biological reductive dechlorination (ERD) and In Situ Chemical Reduction (ISCR)

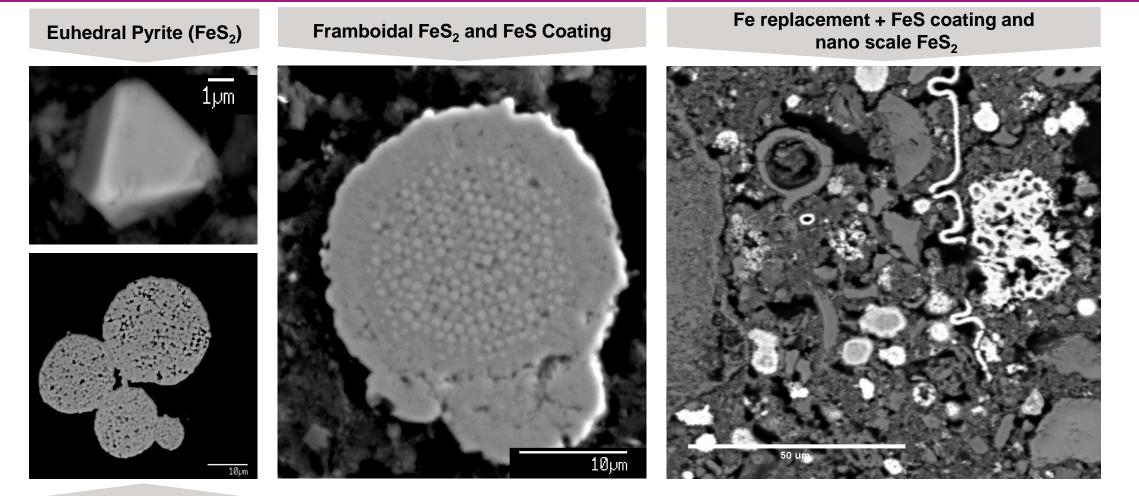


From USGS Water Supply Paper 2254

Fields of stability for solid and dissolved forms of pressure. Activity of sulfur species 96mg/L as  $SO_4^{2-}$ , carbon dioxide species 61 mg/L as  $HCO_3^{-}$ , and dissolved iron 56 µg/L



### Iron-Sulfide Minerals Occur in Several Forms Scanning Electron Microscopy (SEM) Images



Framboidal Pyrite (FeS<sub>2</sub>)



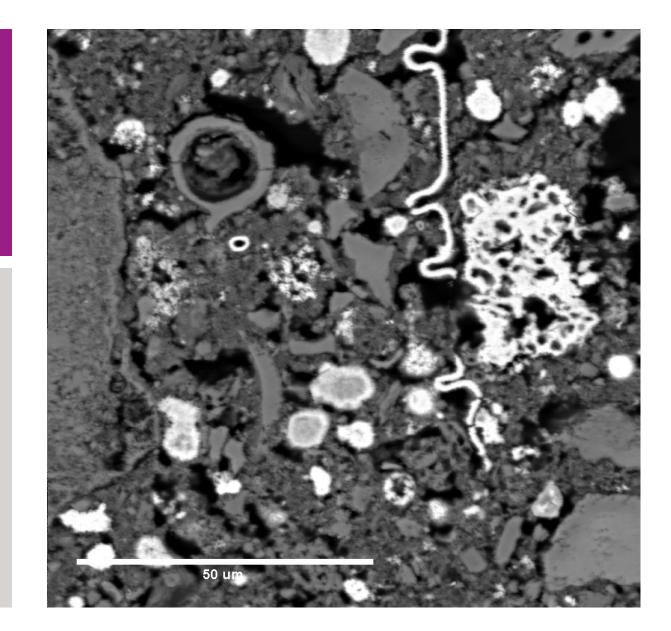
### Key Advantage

## Expanded Surface Area for Abiotic Pathway Without Aquifer Occlusion

- Produces a very large surface area: 3,000 mg/L SO<sub>4</sub> + Fe generates: 3 µM coating ~ 2.3 ft<sup>2</sup> (0.21 M<sup>2</sup>) per Liter ~ 23 ft<sup>2</sup> per ft<sup>3</sup> of aquifer (@35% porosity)
- Produce a very small volume:
  ~2.7 g FeS per Liter (@SO<sub>4</sub> = 3,000 mg/L)
  ~2.7 g FeS per Liter (@SO<sub>4</sub> = 3,000 mg/L)

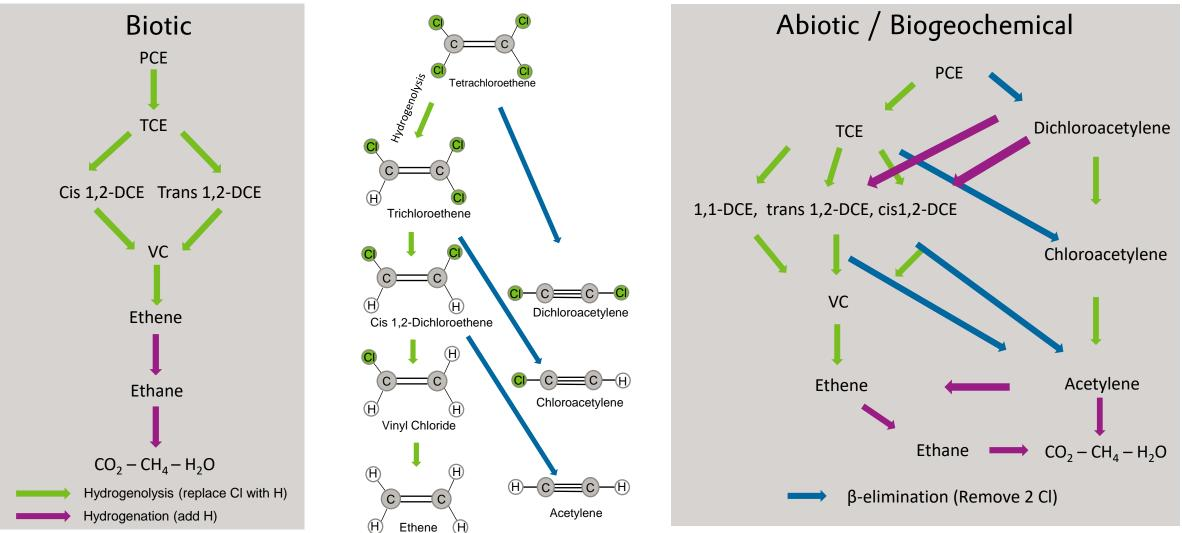
Volume  $FeS_2 \sim 0.74 \text{ cm}^3 \text{ per Liter}$ Volume FeS ~0.65 cm<sup>3</sup> per Liter

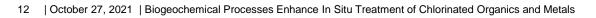
~ 0.1% of aquifer pore space



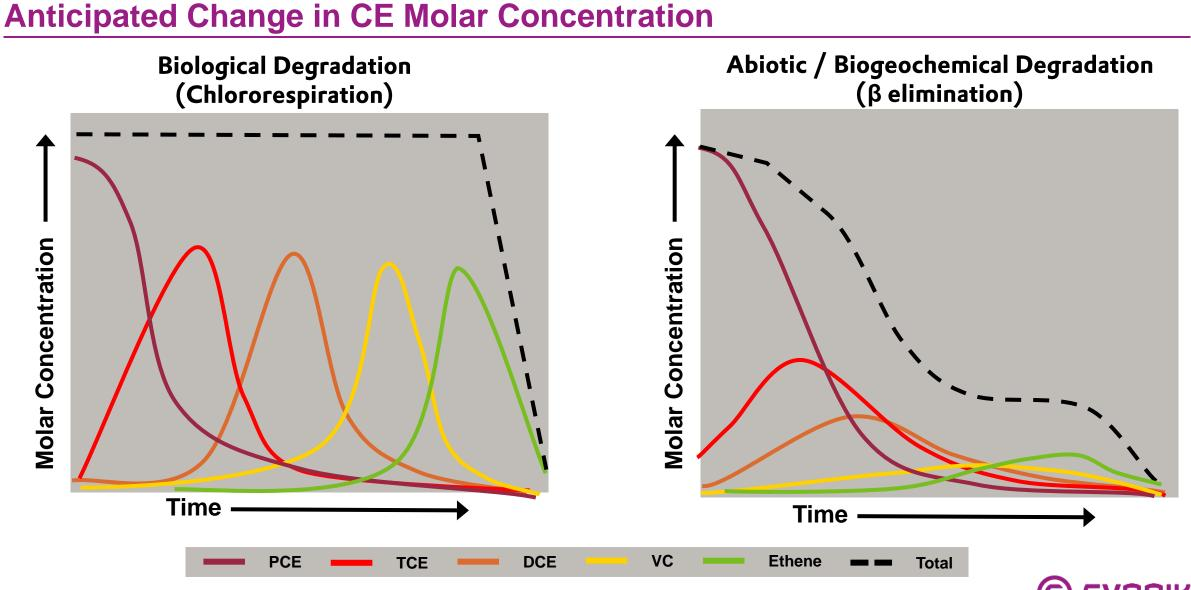


### **Biotic and Abiotic Chlorinated Ethene Degradation Pathways**











### **Biogeochemical Process Treat Metals**

- Heavy metals and metalloids are a common groundwater contaminant
- Heavy metals are often associated with chlorinated organic plumes
- Some naturally occurring metals increase or decrease in groundwater during the establishment of reducing conditions by ERD and ISCR.

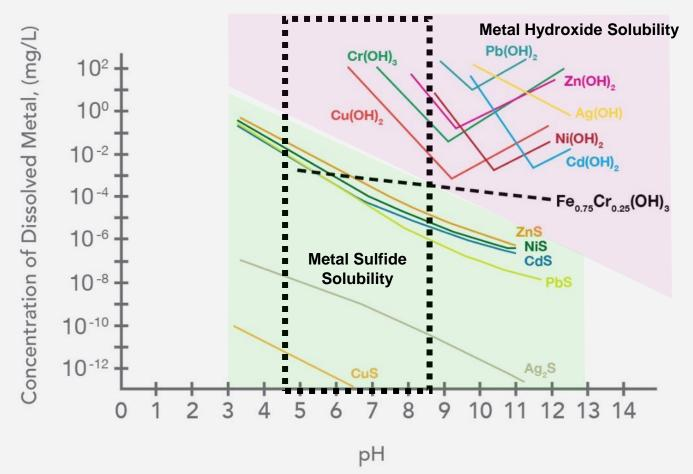
Solid	Arsenic As[V]
Solid	Manganese: Mn [IV] → Mn[II] Soluble
Solid	Iron Fe[III] Fe[II] Soluble
Soluble	Chromium Cr[VI]> Cr[III] Solid

Many metals can be precipitated as sulfides / iron sulfides

Arsenic (Arsenopyrite, FeAsS<sub>2</sub>), Zinc (sphalerite, ZnS), Iron (pyrite (FeS<sub>2</sub>), mackinawite (FeS), Cobalt (CoS), Lead (PbS, galena)



### Metal-Sulfides are less soluble than metal hydroxides under typical aquifer pH

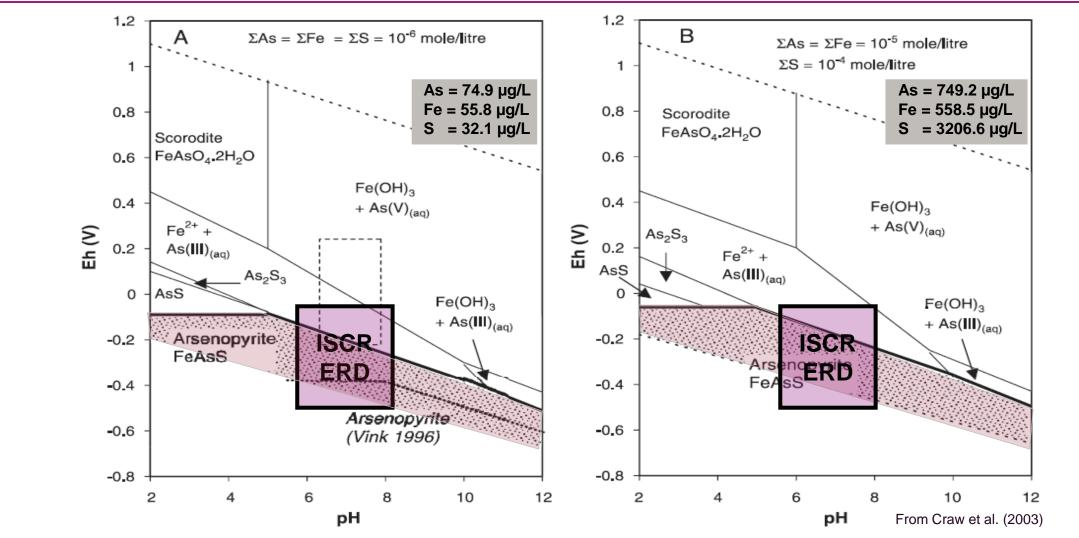


#### **Typical Aquifer pH Range**

Aqueous Solubility & Stability of Heavy Metals as Hydroxides, Iron Oxyhydroxides, and Sulfides

EPA 625/8-80-003, 1980; Banerjee et al., 2013. Veolia Water Inc. Environ. Sci. Technol. 1988, 22, 972-977



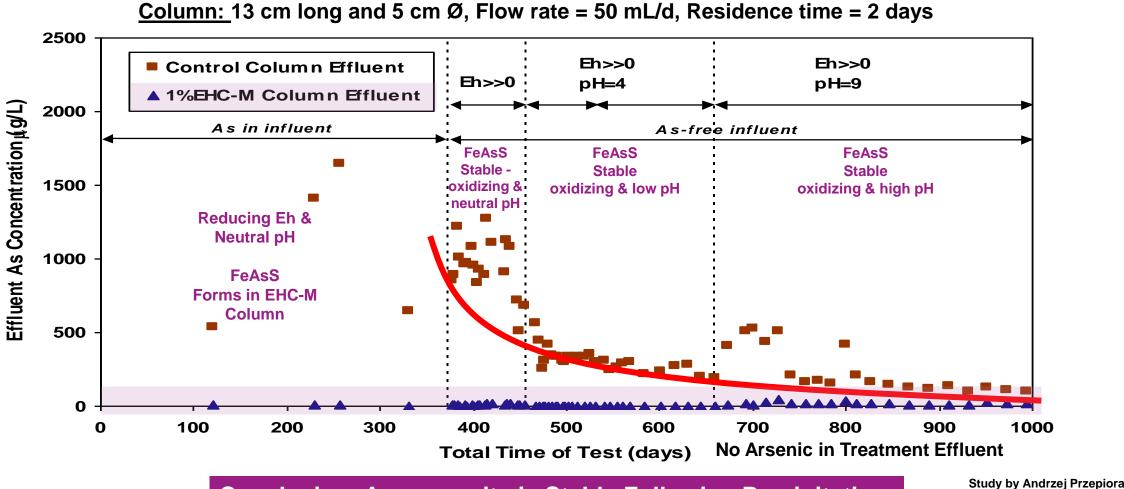


### Arsenopyrite precipitates, and is stable at typical ERD/ISCR - Eh/pH conditions



### **Arsenic Stabilization - Influence of Changing Eh and pH**

EHC<sup>®</sup> Metals = EHC (ZVI + Organic Carbon + Nutrients) + Sulfate



**Conclusion: Arsenopyrite is Stable Following Precipitation** 



### **Sulfidation Increases ZVI reactivity**

#### "Sulfidation" ... can refer to any modification or transformation of a metal-based material by exposure to sulfur compounds of various oxidation states..."

 Sulfidation has been demonstrated to increase reactivity and decrease passivation of ZVI

#### In Situ Sulfidation Process:

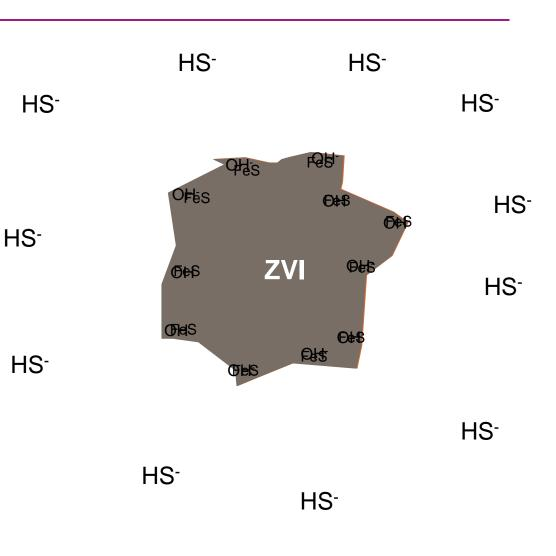
- **ZVI**, sulfate  $(SO_4^{2})$  and organic carbon (OC) are distributed in aquifer
- ZVI reacts with water to generate OH<sup>-</sup> on surface
- Sulfate is biologically reduced to sulfide (HS<sup>-</sup>)

Sulfide replaces OH<sup>-</sup> on ZVI

 $Fe^{2+}$  (ambient, supplied or from ZVI oxidation,) combines with HS<sup>-</sup> to form FeS coating on ZVI

Sulfidation of Iron-Based Materials: A Review of Processes and Implications for Water Treatment and Remediation Dimin Fan, Ying Lan, Paul G.Tratnyek, Richard L. Johnson, Jan Filip, Denis M. O'Carroll, Ariel Nunez Garcia, and Abinash Agrawal, Environmental Science & Technology

18 | October 27, 2021 | Biogeochemical Processes Enhance In Situ Treatment of Chlorinated Organics and Metals



# Sampling and Analyses for Identification and Quantification of Biogeochemical Processes





### **Biogeochemical Sampling Methods**

- FeS minerals precipitate in/on the aquifer matrix and in the bottom of wells / Not in GW.
- Aquifer matrix sampling / core:

Advantages

- Well-established technology
- Can collect from multiple intervals/locations
- In-well sediment collection:

Concentrates reactive minerals: e.g., 3,000 mg/L SO<sub>4</sub> in 10 foot well 2" > 16.8 g FeS, 23 g FeS<sub>2</sub> 4" > 67.3 g FeS, 92 g FeS<sub>2</sub>

 Min-Traps<sup>™</sup> – In-well sampling device, by Microbial Insights Simulate precipitation in/on aquifer matrix Simple installation, collection, preservation & analyses

Disadvantages

- Can be expensive
- FeS only small fraction of bulk aquifer matrix
- Reactive minerals not uniformly distributed in aquifer





### Min-Trap<sup>™</sup> Samples EHC<sup>®</sup> & GeoForm<sup>®</sup> ER Application



Ulrich, S., Martin Tilton, J., Justicia-Leon, S., Liles, D., Prigge, R., Carter, E., Divine, C., Taggart, D., & Clark, K. (2021). Laboratory and initial field testing of the Min-Trap<sup>™</sup> for tracking reactive iron sulfide mineral formation during in situ remediation. Remediation. 1–14. https://doi.org/10.1002/rem.21681

- Site Conditions:
  - Aerobic aquifer
  - Ambient sulfate (SO<sub>4</sub><sup>2-</sup>) ~ 200 mg/L
  - $EHC^{\mathbb{R}} = ZVI + OC \text{ (no added SO_4^2-)}$
  - GeoForm<sup>®</sup> ER = ZVI + OC + SO<sub>4</sub><sup>2-</sup> + Fe<sup>2+</sup>
  - Min-Traps<sup>™</sup> recovered after ~3 months



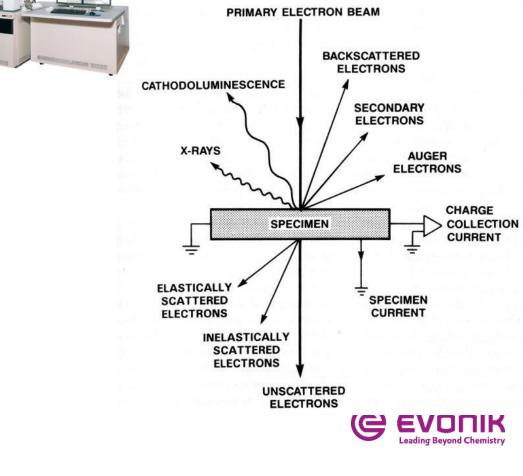


21 | October 27, 2021 | Biogeochemical Processes Enhance In Situ Treatment of Chlorinated Organics and Metals

### **Supplemental Analysis**

Methods used to identify and quantify reactive mineral species & biogeochemical conditions: (In addition to standard analytical methods)

- X-ray Diffraction
- Aqueous and Mineral Intrinsic Bioremediation Assessment (AMIBA)
- Scanning Electron Microscopy Energy Dispersive Spectroscopy (SEM - EDS)
- Biology e.g., sulfate reducing bacteria, acid producing bacteria, methanogens, iron oxidizers, slime formers, denitrifiers, and sulfur oxidizing bacteria



### **AMIBA** Aqueous and Mineral Intrinsic Bioremediation Assessment

#### **Before Treatment – Aquifer Matrix**

#### Weak Acid Soluble Iron (WASFe)

The measurement of **surface bound iron** by WASFe. It is useful for assessing if iron reduction has begun and may also be useful for assessing the potential for abiotic degradation.

#### Strong Acid Soluble Iron (SASFe)

The measurement of the capacity of material to support iron reduction. This is a particularly useful measurement when a carbon substrate such as ELS is to be added. It can be determined how much iron must be overcome to get to methanogenesis or sulfate reduction.

#### After Treatment – Aquifer Matrix, Min-Traps<sup>™</sup>, Sediments

#### Acid Volatile Sulfide (AVS)


The measurement of **FeS (e.g., Mackinawite, Greigite)** produced by the products of iron reduction (Fe<sup>+2</sup>) and sulfate reduction (S<sup>-2</sup>). This measurement helps prove that sulfate reduction is an active part of the remediation, even if sulfide is not observed in the ground water. AVS measurement is sometimes referred to as ferrous sulfide measurement.

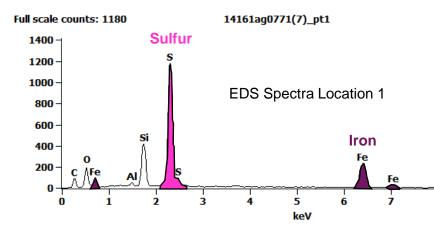
#### **Chromium Extractable Sulfide (CrES)**

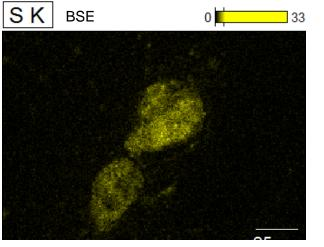
The measurement of slightly aged and oxidized products of sulfate reduction, such as FeS<sub>2</sub> (pyrite) and elemental sulfur (S). This helps assess the historic contributions of sulfate reduction. CrES measurement is sometimes referred to as ferrous disulfide measurement.

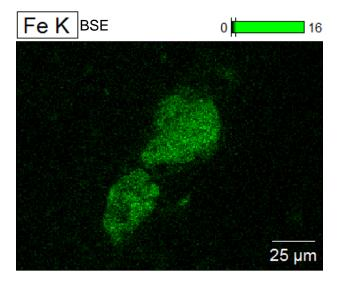


### SEM-EDS Results Following GeoForm® ER Application Scanning Electron Microscopy-Energy Dispersive Spectroscopy

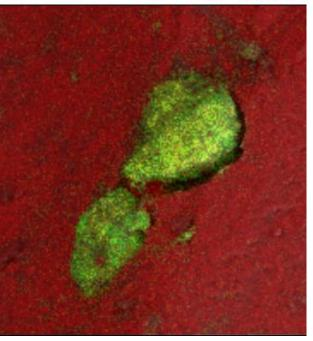








BSE



X-ray overlay map red = Si, green = Fe, yellow = S.

At this site AVS 51%, CrES 49%



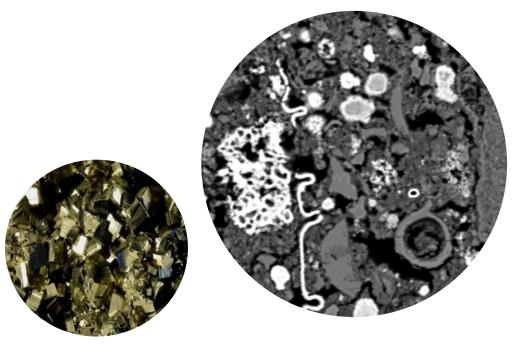
### **GeoForm® Biogeochemical Reagents**

All-In-One Biogeochemical Reagent

Provides All Building Blocks Needed for Reactive Mineral Formation

Combines Sulfate, Ferrous Iron, Electron Donors, pH Buffer, and Nutrients

Effective for Chlorinated Organics and Many Heavy Metals







### **GeoForm® Formulations**


#### **GeoForm Soluble**

- Injects as a solution forming long lasting solids.
- Proprietary blend of Soluble Organic Carbon, Sulfate, Ferrous Iron, pH buffer and nutrients.
- Delivered in 2 parts allowing for custom designs
- Longevity of 2-3 years or more



#### **GeoForm Extended Release**

- Provides a longer lasting source of electron donors for continued rejuvenation of reactive minerals.
- Extended Release Organic Carbon, Micro-Scale ZVI, Sulfate, Ferrous Iron, pH buffers and nutrients
- Longevity of 5-10 years



	Treatment Mechanisms		
GeoForm™ Formulation	<b>Biotic Reduction</b>	Abiotic Reduction	
		Reductive Minerals	ZVI
GeoForm <sup>®</sup> Soluble	•	•	
GeoForm <sup>®</sup> Extended Release	•	•	•



## **GeoForm® Applicability Considerations**

GeoForm<sup>®</sup> Soluble custom designed to achieve ~500 to 3,000 mg/L **Sulfate** (You decide).

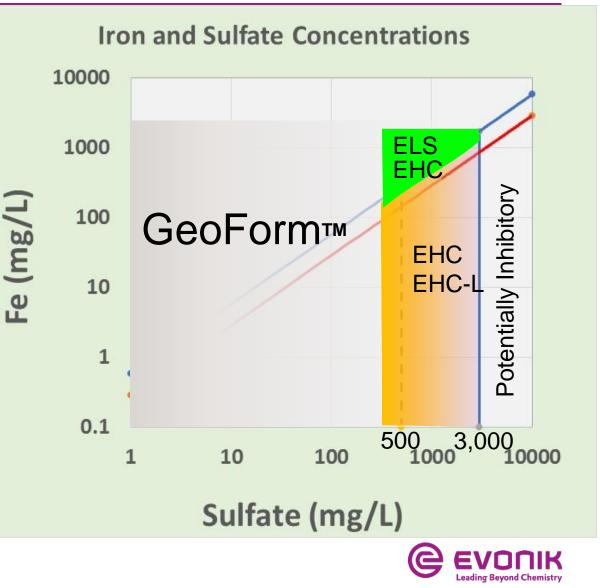
+

ELS (organic component) exceeds demand from sulfate, contaminants and other acceptors

In high sulfate – low iron aquifers consider adding iron in form of EHC, or EHC-L

In high sulfate – high iron aquifers consider ELS or EHC.

Sulfate in excess of 3,000 mg/L may be inhibitory (may try more iron)



# **Case Studies**

- 1. Biogeochemical treatment in high-sulfate, low-iron aquifer at Joint Base Hickam Pearl Harbor
- 2. GeoForm<sup>®</sup> Extended Release For Treatment of CEs in the San Francisco Bay Area
- 3. Biogeochemical Treatment of Mixed Chlorinated Organics in the San Francisco Bay Area
- 4. Bench Study for Biogeochemical Treatment of Arsenic in Florida



### Case Study 1: Joint Base Hickam – Pearl Harbor, LF-05 Site Conditions

Unconsolidated calcium carbonate aquifer (little Fe)

Very high sulfate concentrations (up to 3,000 mg/L)

Reducing conditions established in groundwater

Very high concentrations of chlorinated ethenes (PCE, TCE, DCE, VC) (up to 550 mg/L TCE)

Large population of Dhc present at site (Hawaii 05<sup>™</sup>)

Multiple applications of vegetable oil resulted in incomplete degradation of CEs and accumulation of vinyl chloride

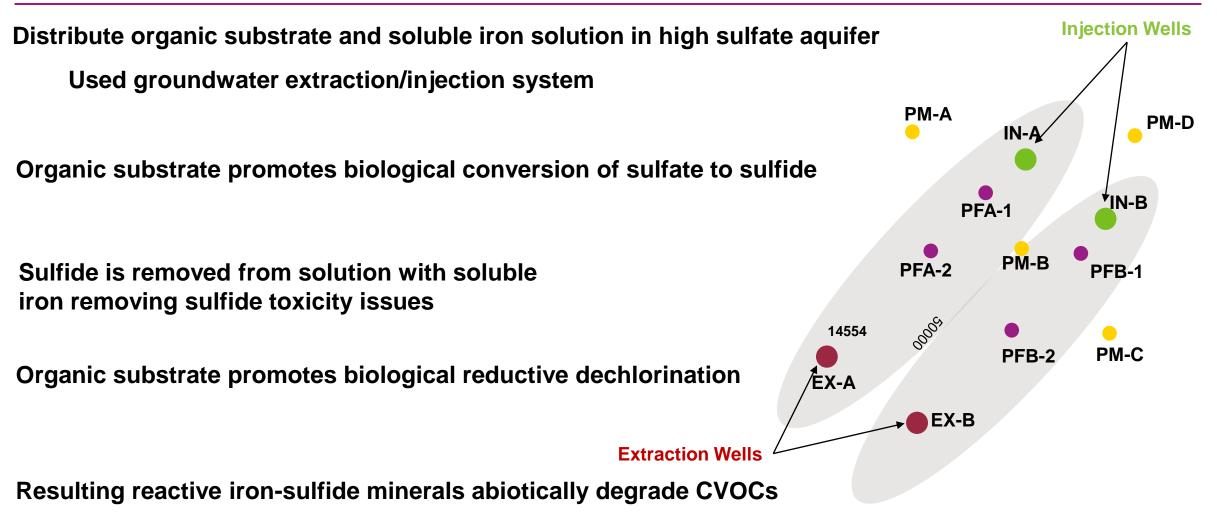
Bench tests confirmed sulfide inhibiting dechlorination







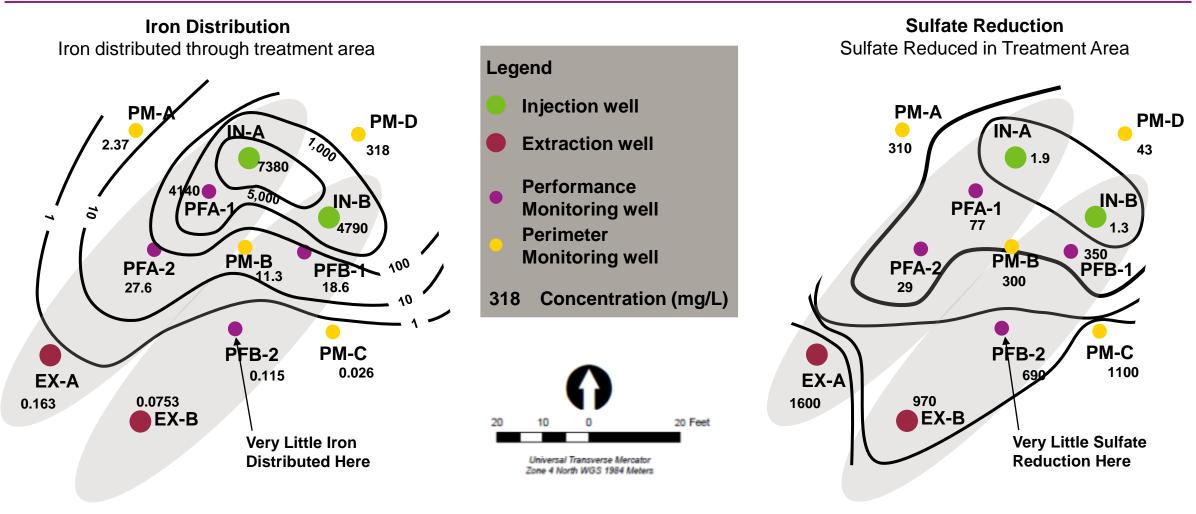
### Case Study 1: Joint Base Hickam – Pearl Harbor, LF-05 Field Demonstration Process



30 | October 27, 2021 | Biogeochemical Processes Enhance In Situ Treatment of Chlorinated Organics and Metals

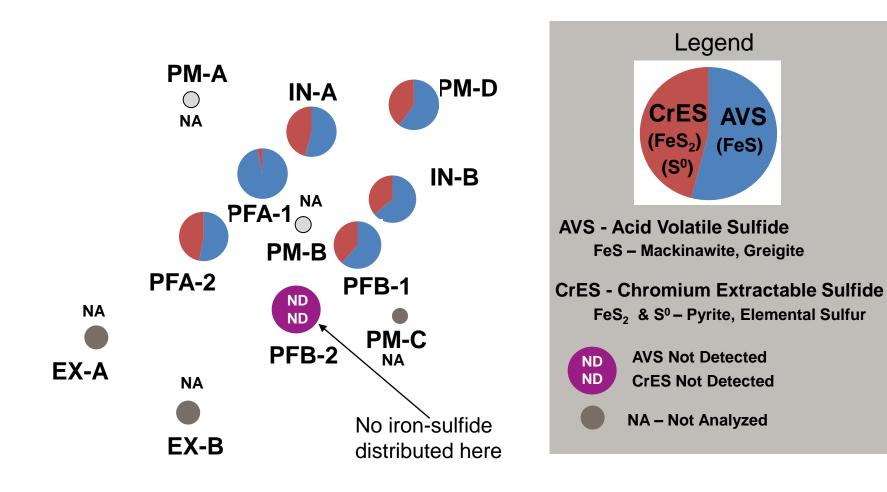


### Case Study 1: Joint Base Hickam – Pearl Harbor, LF-05 Post Circulation Results





### **Case Study 1: Joint Base Hickam – Pearl Harbor, LF-05** AMIBA Analysis: Ratio of AVS – CrES in Precipitate Samples








Well PFA-1

# Secondary Electron Image

Well PFA-1

Quartz, Calcium Carbonate

# Back Scatter Electron Image





Framboidal Pyrite (FeS<sub>2</sub>)



of Chlorinated Organics and Meta

Submicron

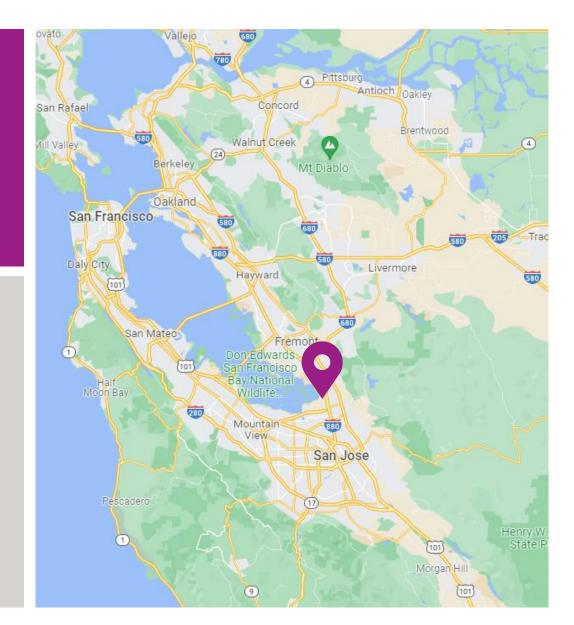
FeS



### Case Study 2:

GeoForm<sup>®</sup> Extended Release For Treatment of CEs in the San Francisco Bay Area

- Site Overview
  - Very high concentration chlorinated ethenes (CEs) (10s mg/L)
  - Moderate sulfate groundwater (~ 400 mg/L)
  - Low DO, slightly reducing
  - GW flow rate ~ 50 feet per year
- Evaluated BGCR enhanced ISCR
- Simultaneous Laboratory Batch, Column Tests and Field Pilot Test
- Subsequent Full-Scale Field Application

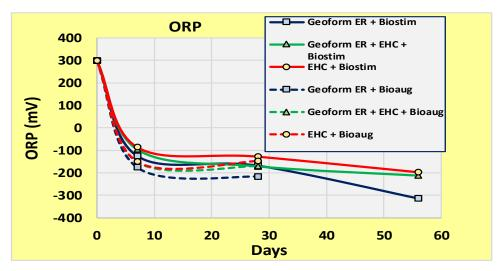


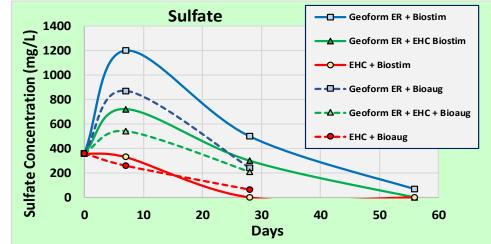


### Case Study 2: CE Treatment at Bay Area Site Batch Test Results



- Bench Test compared:
  - EHC<sup>®</sup> ISCR Reagent (no added sulfate)
  - GeoForm<sup>®</sup> Extended Release + EHC<sup>®</sup>
  - GeoForm® Extended Release
- EHC<sup>®</sup> similar to GeoForm<sup>®</sup> ER except EHC<sup>®</sup> does not contain ferrous iron and sulfate as does GeoForm<sup>®</sup> ER
- With ambient sulfate (~ 400 mg/L)
- With and without bioaugmentation (SDC-9<sup>™</sup>)

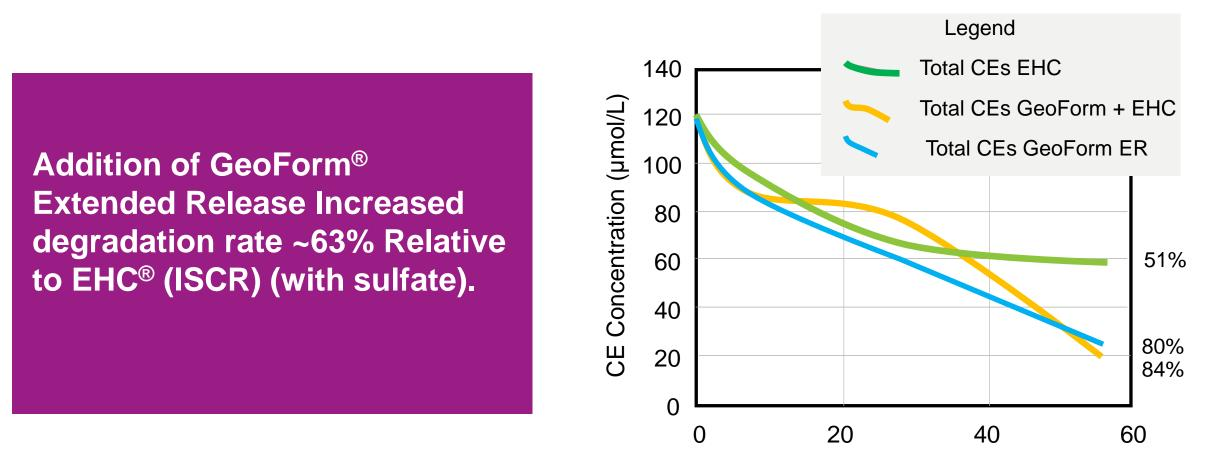






### **Case Study 2: CE Treatment at Bay Area Site**

Batch Test Results GeoForm<sup>®</sup> Extended Release Increases EHC<sup>®</sup> Degradation Rates

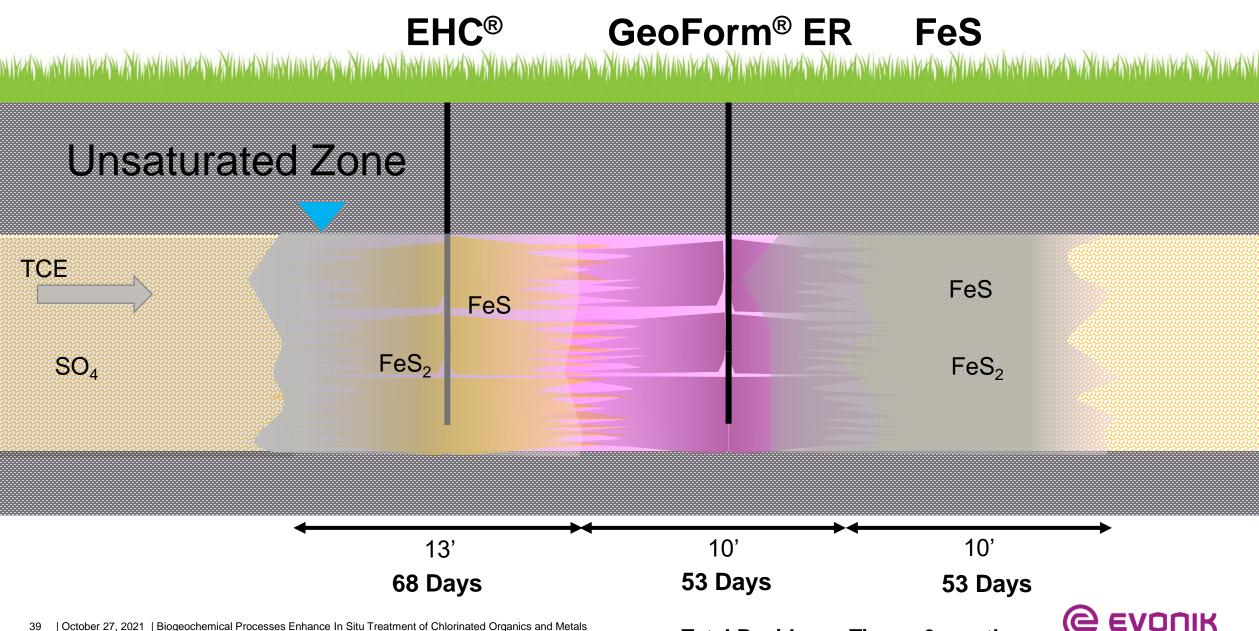


#### Results are similar with or without bioaugmentation.

Days



### **PRB** Construction



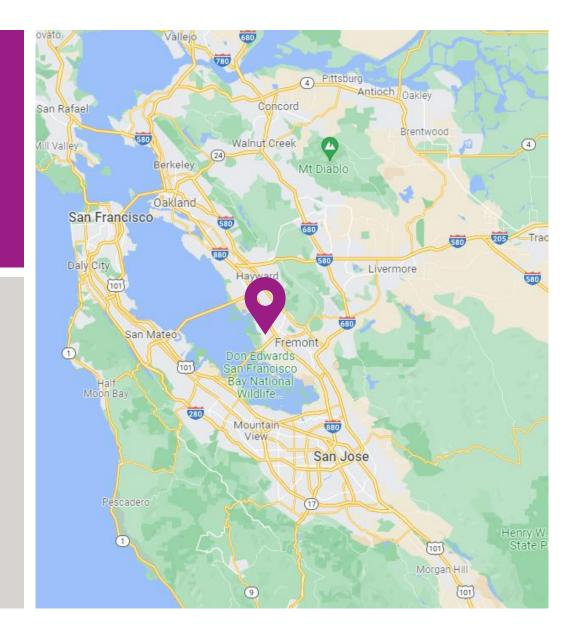
Total Residence Time ~ 6 months

Leading Bevond Chemistr

### **Case Study 3:**

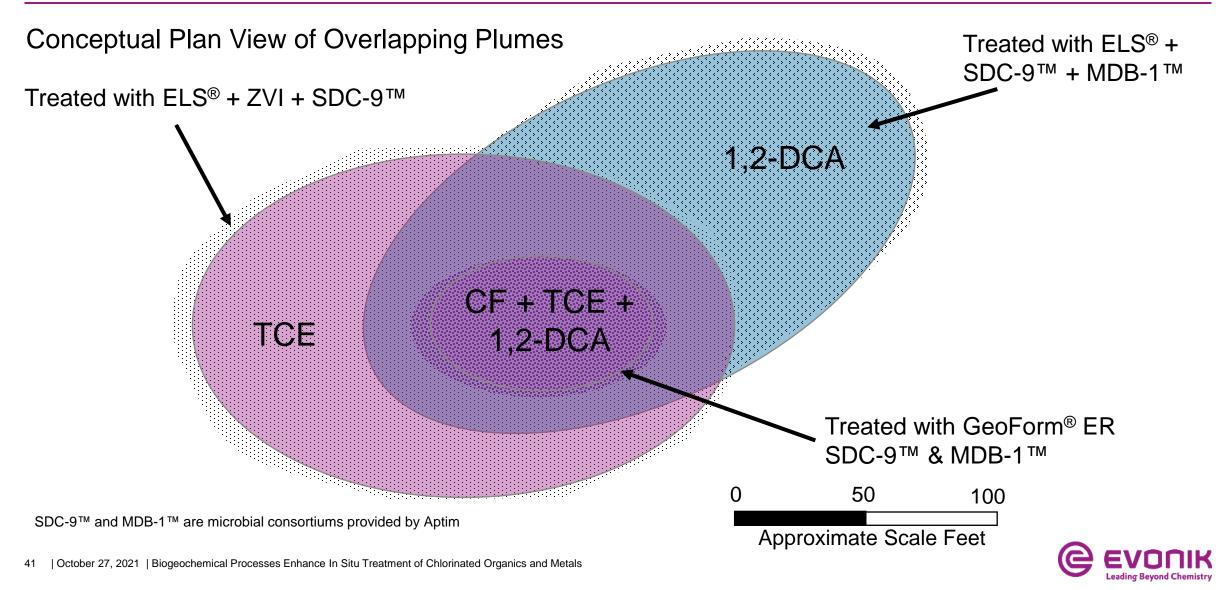
Biogeochemical Treatment of Mixed Chlorinated Organics in the San Francisco Bay Area

- Site Overview
  - High sulfate groundwater (~ 700 mg/L)
  - Mixed plume (TCE, 1,2-DCA, CF)
  - One recalcitrant area
- Property being developed
- Client wanted aggressive approach
- Sequentially applied reagents appropriate for contaminants

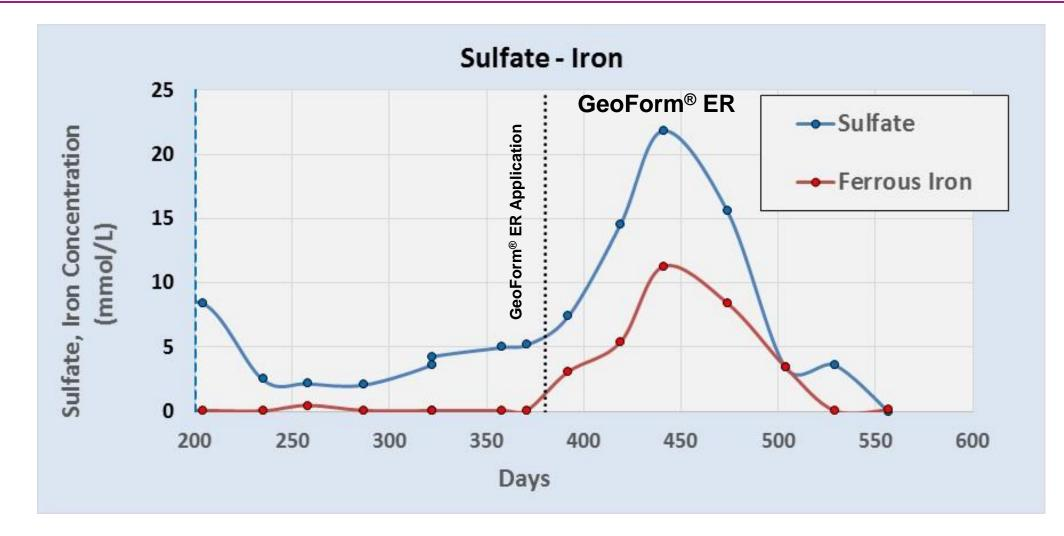




### Case Study 3: Mixed Chlorinated Organics at Bay Area Site Sequential Treatment of Mixed Plume

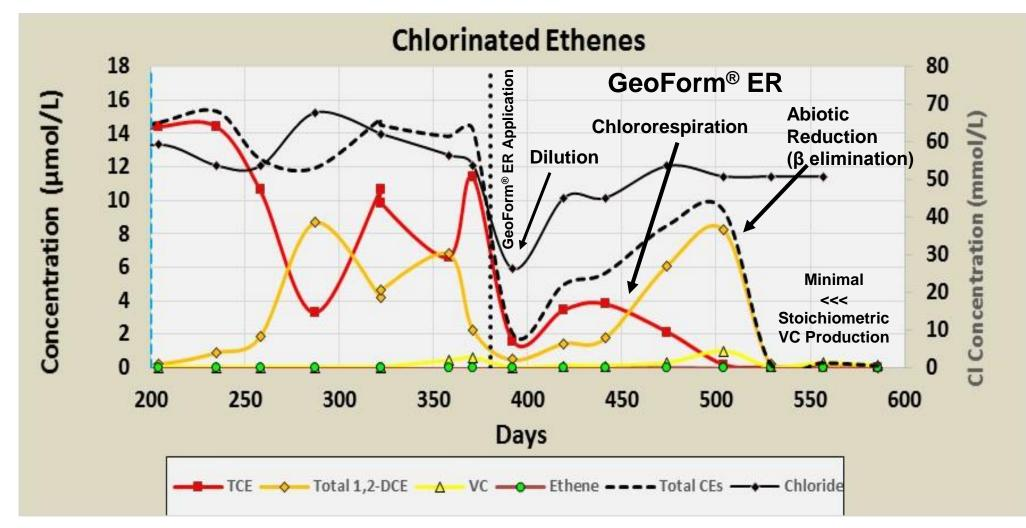


### Case Study 3: Mixed Chlorinated Organics at Bay Area Site Sulfate & Iron Temporarily Increase Following GeoForm<sup>®</sup> ER application



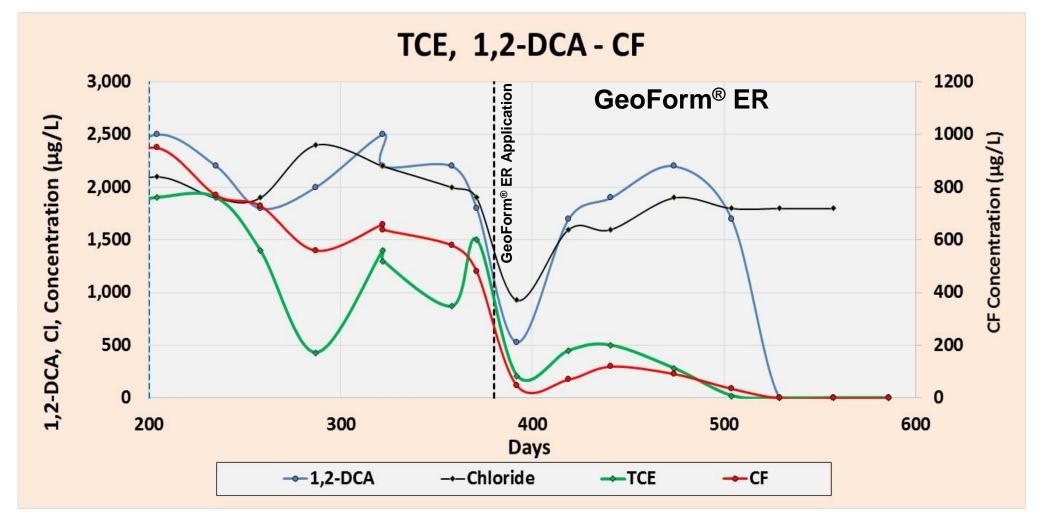


### **Case Study 3: Mixed Chlorinated Organics at Bay Area Site** Biogeochemical Treatment of Chlorinated Ethenes (CEs)





### Case Study 3: Mixed Chlorinated Organics at Bay Area Site GeoForm<sup>®</sup> ER Treats Mixed CEs, CA and CMs





## Case Study 4:

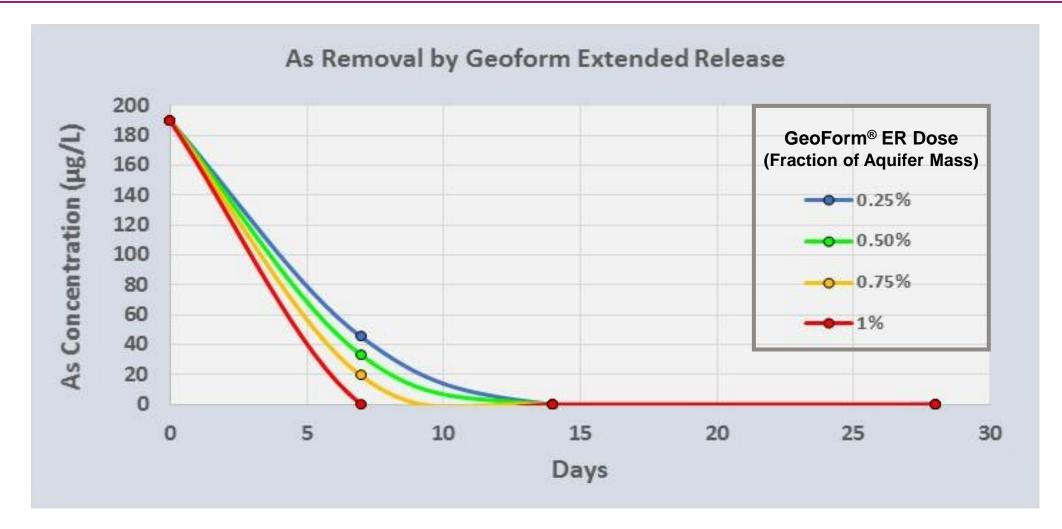
**Biogeochemical Treatment of Arsenic in Florida** 

- Carbonate aquifer
- Soil and groundwater impacted with arsenic (As) (possible cattle dip)
- Arsenic Groundwater Concentration several hundred µg/L
- Bench tests conducted to evaluate GeoForm<sup>®</sup> ER for treatment of As





### **Case Study 4: Biogeochemical Treatment of Arsenic in Florida** Bench Test Results: Biogeochemical Treatment of Arsenic





**Biogeochemical Reduction (BGCR) is a naturally occurring process.** 

BGCR processes occur with and will improve ERD and ISCR processes.

Most site conditions can be modified to optimize BGCR processes

**BGCR** processes enhance the reactivity and longevity of Zero Valent Iron (ZVI)

BGCR extends the size and longevity of treatment zones.

BGCR sequesters toxic metals from groundwater for extended periods of time.



## **Questions?**

Daniel Leigh, P.G., CH.G. Technical Applications Manager Evonik Active Oxygens E. daniel.leigh@evonik.com T. +1 925 984 9121



